

Databank ArkFund

Investment objective

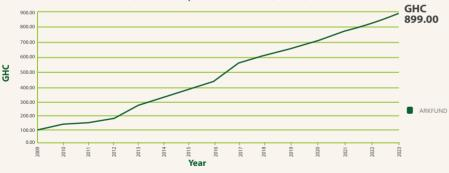
To aid socially responsible investors in achieving capital growth by aligning their risk-return preferences with their values.

Fund details

| Fund type | Balanced fund | |
|------------------------------|---|--|
| Inception Date | July 2009 | |
| Share price (Amortized) | GHC 0.8990 | |
| Share price (Mark to market) | GHC 0.8464 | |
| Risk Profile | Low to medium | |
| Benchmark | 70:30 blend between returns on the 364-day Treasury Bill and the Ghanaian equity market | |

Fund performance

Growth of GHC 100 (From inception to June 30, 2023)



Mutual fund returns are not guaranteed. **This is an abridged version.** For the full version of the Fund Facts Sheet, visit www.databankgroup.com









| 1 Month | 1.36% |
|------------------------|--------|
| 3 Months | 0.57% |
| 6 Months | 2.43% |
| 1 Year | 8.12% |
| Life (since inception) | 17.26% |





Fund Fact Sheet (Abridged version)

Databank BFund

Investment objective

To balance the investors' risk-return expectations by investing in a combination of equity and fixed-income securities. BFund aims at helping you realize sustainable growth in capital over the medium to long term.

Fund details

| Fund type | Balanced fund | |
|------------------------------|--|--|
| Inception Date | January 2008 | |
| Share price (Amortized) | GHC 1.0207 | |
| Share price (Mark to market) | GHC 0.9576 | |
| Risk Profile | Medium | |
| Benchmark | 50:50 blend between returns on the Ghana equity market and the return on the 364-day Treasury Bill | |

Fund performance

Growth of GHC 100 (From inception to June 30, 2023)



Mutual fund returns are not guaranteed. **This is an abridged version.** For the full version of the Fund Facts Sheet, visit www.databankgroup.com





| 1 Month | 1.53% |
|------------------------|--------|
| 3 Months | 1.48% |
| 6 Months | 2.99% |
| 1 Year | 9.66% |
| Life (since inception) | 16.20% |







Databank EdlFund I

Investment objective

To help people finance their educational needs by investing in fixed-income securities and equities in Ghana and across Africa.

Fund details

| Fund type | Balanced fund | |
|------------------------------|--------------------------------------|--|
| Inception Date | October 2014 | |
| Share price (Amortized) | GHC 0.3882 | |
| Share price (Mark to market) | GHC 0.3552 | |
| Risk Profile | Low to medium | |
| Benchmark | Returns on the 364-day Treasury Bill | |

Fund performance

400.00 GHC 388.20 380.00 360.00 340.00 320.00 300.00 280.00 260.00 240.00 **B** 220.00 200.00 180.00 160.00 140.00 120.00 100.00 2016 2017 019 2020 2021 2022 2018 2023 201 Year

Mutual fund returns are not guaranteed. **This is an abridged version.** For the full version of the Fund Facts Sheet, visit www.databankgroup.com





Asset Allocation

Fixed income: 100%

Compounded Annual Growth Rate

| 1 Month | 0.83% |
|------------------------|--------|
| 3 Months | 2.18% |
| 6 Months | 7.25% |
| 1 Year | 16.58% |
| Life (since inception) | 16.94% |





Growth of GHC 100 (From inception to June 30, 2023)



Databank EdlFund II

Investment objective

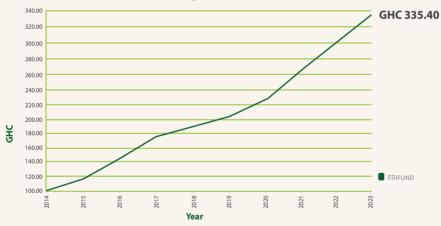
To help people finance their educational needs by investing in fixed-income securities and equities in Ghana and across Africa.

Fund details

| Fund type | Balanced fund | |
|------------------------------|--|--|
| Inception Date | October 2014 | |
| Share price (Amortized) | GHC 0.3354 | |
| Share price (Mark to market) | GHC 0.3125 | |
| Risk Profile | Medium | |
| Benchmark | 60:40 blend between the 364-day Treasury Bill and the GSE-CI | |

Fund performance

Growth of GHC 100 (From inception to June 30, 2023)



Mutual fund returns are not guaranteed. **This is an abridged version.** For the full version of the Fund Facts Sheet, visit www.databankgroup.com





Compounded Annual Growth Rate

| 1 Month | 1.57% |
|------------------------|--------|
| 3 Months | 1.82% |
| 6 Months | 6.06% |
| 1 Year | 13.93% |
| Life (since inception) | 14.98% |





Fund Facts Sheet (Abridged version)

Databank Epack

Investment objective

To realize significant returns on investors' capital over the long term, through investments in listed pan-African equities with high growth potential.

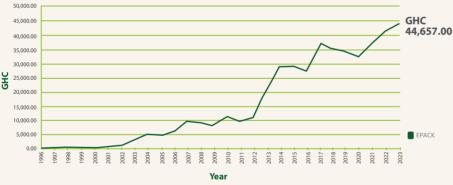
Fund details

| Fund type | Equity | |
|------------------------------|---|--|
| Inception Date | October 1996 | |
| Share price (Amortized) | GHC 4.4657 | |
| Share price (Mark to market) | GHC 4.3851 | |
| Risk Profile | I High | |
| Benchmark | Returns on the Ghana Stock Exchange Composite Index | |

Fund performance

Growth of GHC 100

(From inception to June 30, 2023)



Mutual fund returns are not guaranteed. **This is an abridged version.** For the full version of the Fund Facts Sheet, visit www.databankgroup.com



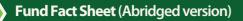


Compounded Annual Growth Rate

| 1 Month | 4.61% |
|------------------------|--------|
| 3 Months | 1.33% |
| 6 Months | 14.68% |
| 1 Year | 14.68% |
| 5 Years | 18.89% |
| Life (since inception) | 25.62% |







Databank MFund I



Investment objective

Focuses on providing opportunities for capital appreciation through a portfolio of high-yielding fixed-income instruments.

Fund details

| Fund type | Fixed Income | |
|-----------------------------|--|--|
| Inception Date | April 2004 | |
| Share price (Amortized) | GHC 2.2900 | |
| Share price(Mark to market) | GHC 2.1001 | |
| Risk Profile | Medium | |
| Benchmark | Average 364-day Treasury Bill rate over the past 12 months | |

Fund performance

Growth of GHC 100 (From inception to June 30, 2023)



Mutual fund returns are not guaranteed. **This is an abridged version.** For the full version of the Fund Facts Sheet, visit www.databankgroup.com





Asset Allocation

| 1 Month | 0.79% |
|------------------------|--------|
| 3 Months | 2.24% |
| 6 Months | 5.91% |
| 1 Year | 6.73% |
| Life (since inception) | 17.70% |



Fund Fact Sheet (Abridged version)

Databank MFund II

Investment objective

To preserve investors' capital by investing in short-term money market instruments to offer competitive returns while meeting short-term liquidity needs.

Fund details

| Fund type | Money market |
|--------------|-------------------------------------|
| Share price | GHC 1.0646 |
| Risk Profile | |
| Benchmark | Returns on the 91-day Treasury Bill |

Mutual fund returns are not guaranteed. **This is an abridged version.** For the full version of the Fund Facts Sheet, visit www.databankgroup.com

Asset Allocation

As at June 30, 2023

| 1 Month | 0.81% |
|----------|-------|
| 3 Months | 3.46% |
| 6 Months | 5.80% |





