Investment objective

To aid socially responsible investors in achieving capital growth by aligning their risk-return preferences with their values.

Fund details

Fund type	Balanced fund
Inception Date	July 2009
Share price (Amortized)	GHC 1.2059
Share price(Mark-to-market)	GHC 0.9885
Risk Profile	Low to medium
Benchmark	70:30 blend between returns on the 364-day Treasury Bill and the Ghanaian equity market

Fund performance

Growth of GHC 100 (From inception to December 31, 2024)



Mutual fund returns are not guaranteed. **This is an abridged version.** For the full version of the Fund Facts Sheet, visit www.databankgroup.com





Compounded Annual Growth Rate

1 Month	2.13%
3 Months	4.08%
6 Months	8.76%
1 Year	20.03%
Life (since inception)	17.67%

Year-to-date return

Returns from January 1 to December 31, 2024

20.03%





Databank BFund

Investment objective

To balance the investors' risk-return expectations by investing in a combination of equity and fixed-income securities.

Fund details

Fund type	Balanced fund	
Inception Date	January 2008	
Share price (Amortized)	GHC 1.3282	
Share price(Mark-to-market)	GHC 1.1037	
Risk Profile	● ● ○ Medium	
Benchmark	50:50 blend between returns on the Ghana equity market and the return on the 364-day Treasury Bill	

Fund performance





Mutual fund returns are not guaranteed. **This is an abridged version.** For the full version of the Fund Facts Sheet, visit www.databankgroup.com





Compounded Annual Growth Rate

1 Month	1.77%
3 Months	4.00%
6 Months	8.61%
1 Year	16.93%
Life (since inception)	16.45%









As at December 31, 2024

Databank EdlFund I

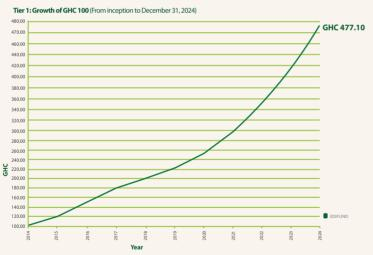
Investment objective

To help people finance their educational needs by investing in fixed-income securities and equities in Ghana and across Africa.

Fund details

Fund type	Balanced fund	
Inception Date	October 2014	
Share price (Amortized)	GHC 0.4771	
Share price(Mark-to-market)	GHC 0.3426	
Risk Profile	● ○ ○ ○ Low to medium	
Benchmark	Returns on the 364-day Treasury Bill	

Fund performance



Mutual fund returns are not guaranteed. **This is an abridged version.** For the full version of the Fund Facts Sheet, visit www.databankgroup.com

Asset Allocation



Compounded Annual Growth Rate

1 Month	4.42%
3 Months	4.19%
6 Months	7.60%
1 Year	14.09%
Life (since inception)	16.60%

Year-to-date return

Returns from January 1 to December 31, 2024

14.09%







As at December 31, 2024

Databank EdiFund II

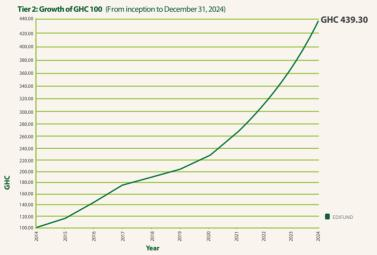
Investment objective

To help people finance their educational needs by investing in fixed-income securities and equities in Ghana and across Africa.

Fund details

Fund type	Balanced fund
Inception Date	October 2014
Share price (Amortized)	GHC 0.4393
Share price(Mark-to-market)	GHC 0.3483
Risk Profile	● ● ○ ○ Medium
Benchmark	60:40 blend between the 364-day Treasury Bill and the GSE-CI

Fund performance



Mutual fund returns are not guaranteed. **This is an abridged version.** For the full version of the Fund Facts Sheet, visit www.databankgroup.com

Asset Allocation



Compounded Annual Growth Rate

1 Month	2.57%
3 Months	5.02%
6 Months	9.17%
1 Year	18.37%
Life (since inception)	15.66%

Year-to-date return

Returns from January 1 to December 31, 2024

18.37%







Databank Epack

Investment objective

To realize significant returns on investors' capital over the long term, through investments in listed pan-African equities with high growth potential.

Fund details

Fund type	Equity
Inception Date	October 1996
Share price (Amortized)	GHC 6.7200
Share price(Mark-to-market)	GHC 6.4290
Risk Profile	ligh
Benchmark	Returns on the Ghana Stock Exchange Composite Index

Fund performance





Mutual fund returns are not guaranteed. **This is an abridged version.** For the full version of the Fund Facts Sheet, visit www.databankgroup.com





Compounded Annual Growth Rate

1 Month	1.05%
3 Months	1.40%
6 Months	13.22%
1 Year	32.37%
Life (since inception)	25.91%









As at December 31, 2024

Databank MFund I

Investment objective

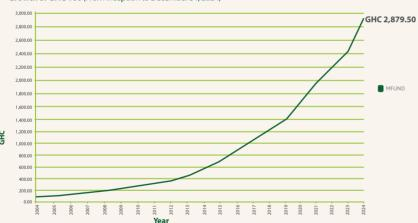
Focuses on providing opportunities for capital appreciation through a portfolio of high-yielding fixed-income instruments.

Fund details

Fund type	Fixed Income Fund	
Inception Date	April 2004	
Share price (Amortized)	GHC 2.8795	
Share price (Mark-to-market)	GHC 1.9868	
Risk Profile	Medium	
Benchmark	Average 364-day Treasury Bill rate over the past 12 months	

Fund performance

Growth of GHC 100 (From inception to December 31, 2024)



Mutual fund returns are not guaranteed. **This is an abridged version.**For the full version of the Fund Facts Sheet, visit www.databankgroup.com

Asset Allocation Fixed Income: 100%

Compounded Annual Growth Rate

1 Month	2.25%
3 Months	5.54%
6 Months	9.65%
1 Year	17.99%
Life (since inception)	17.60%

Year-to-date return

Returns from January 1 to December 31, 2024

17.99%





Fund Fact Sheet (Abridged version)

Databank MFund II

Investment objective

To preserve investors' capital by investing in short-term money market instruments to offer competitive returns while meeting short-term liquidity needs.

As at December 31, 2024

Asset Allocation



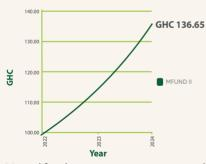
■ Money market instruments: 100%

Fund details

Fund type	Money market Fund
Share price	GHC 1.3665
Risk Profile	●○○○ Low
Benchmark	Returns on the 91-day Treasury Bill

Fund Performance

Growth of GHC 100 (From inception to December 31, 2024)



Mutual fund returns are not guaranteed. This is an abridged version. For the full version of the Fund Facts Sheet, visit www.databankgroup.com

Compounded Annual Growth Rate

1 Month	1.92%
3 Months	4.83%
6 Months	9.66%
1 Year	19.77%

Year-to-date return Returns from January 1 to December 31, 2024



